Part A

Q1 - Are these angles <u>acute</u>, obtuse or right-angle

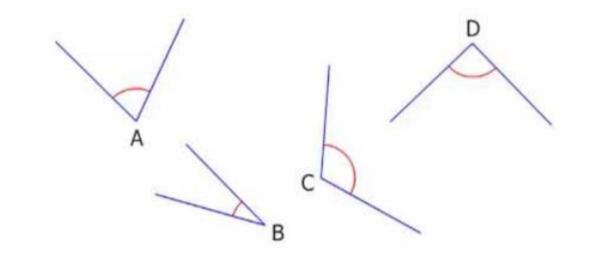
A =

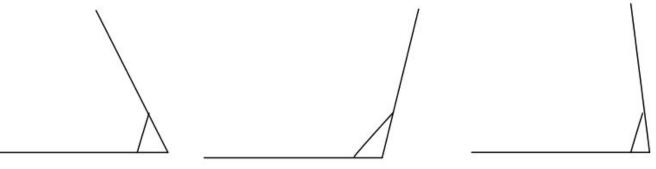
B =

C =

D =

Q2Find the obtuse angle here

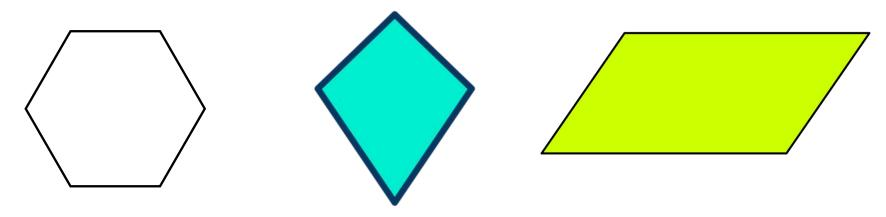






Part B

Look at these shapes and decide what each of the different angles are (acute, obtuse or right-angle)



<u>Challenge</u> - Can you draw a shape which has an acute angle, an obtuse angle and a right angle?

