# LO: I am learning to type.

## Learning to type quickly and accurately is an important skill.


- If you practise typing you will notice that you become a lot quicker.
- Some people can type without even looking at the keyboard, this is called touch typing!



#### Make sure you:

- Sit comfortably with your back up straight and your feet on the ground!
- · Use the correct fingers
- · Don't rush!
- · Always rest your wrists on the desk.

# A keyboard has rows of keys. Today, we are going to practise typing using the TOP ROW.



### Go to the BBC Bitesize website. Click on Level 2. Click the link to go to the BBC Bitesize

https://www.bbc.co.uk/bitesize/topics/zf2f9j6/articles/z3c6tfr

Level 2: Learn the six keys above the home row.

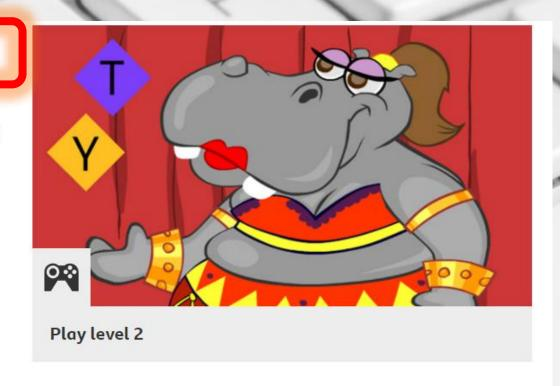
In this level you will learn to type six new keys that lie above the home row including letters t, y, w, o, q and p.

■ Stage 4: t y

■ Stage 5: w o

■ Stage 6: q p


Play level 2 and click on the button to select the stage you want.



website

## Now play the TOP ROW game to practise typing these letters.





https://www.kidztype.com/vampire-hunter\_d2221005d.html



Click the link to go to kidztype.com