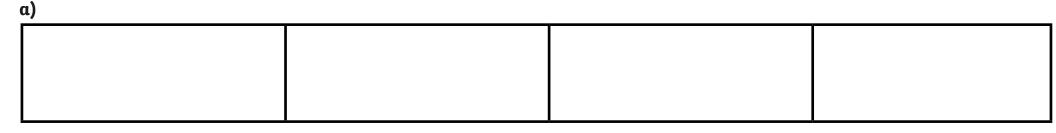


I can order words to make a sentence.

1. Cut out the words and stick them in the right order to make a sentence.









1. Cut out the words and stick them in the right order to make a sentence.



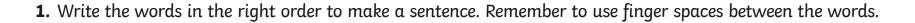
b)					
	play	We	tł	ne with	toys.

c)				
look	and	this.	Come	at



I can order words to make a sentence.

I can use finger spaces between words.



- a) sing. like I to \_\_\_\_\_
- **b)** play We the with toys.
- c) look and this. Come at \_\_\_\_\_
- d) dad. made I with cake my a \_\_\_\_\_

Remember to use finger spaces between the words.



I can order words to make a sentence.

I can use a capital letter and full stop when writing a sentence.

I can use finger spaces between words.



- a) sing like I to \_\_\_\_\_
- b) play we the with toys
- c) look and this come at \_\_\_\_\_
- d) dad ho made I with cake my a \_\_\_\_\_

Remember to use finger spaces between the words.





- 1. Cut out the words and stick them in the right order to make a sentence.
  - a) I like to sing.
  - b) We play with the toys.
  - c) Come and look at this.



- 1. Write the words in the right order to make a sentence. Remember to use finger spaces between the words.
- a) I like to sing.
- b) We play with the toys.
- c) Come and look at this.
- d) I made a cake with my dad.

Check the child has used appropriate finger spaces between words.



- 1. Write the words in the right order to make a sentence. Remember to use a capital letter, full stop and finger spaces.
- a) I like to sing.
- b) We play with the toys.
- c) Come and look at this.
- d) I made a cake with my dad.

Check the child has used appropriate finger spaces between words and added the correct punctuation.

